## +MedLink

User Guide &

Product Screenshots


#### **Project Goals**

- World-Wide applicability across multiple countries
- Immediately useful in developing countries
- Extensible: can work with any inventory system
- Internationalized: not just English
- Multiple Interfaces: Web, Smart Phones, SMS, Email
- One piece of a larger whole
- Reusable across other domains (schools, businesses, ...)
- Deployable in July 2013

#### User Interface (UI) Goals

- Simple, small-footprint interface that will work across a broad range of web browsers, smartphones, and feature phones
- Quick to learn
- Easy to use
- Multiple UIs for: SMS, Feature Phones, and Web Browsers:
  - + SMS-only option for patients
  - + Feature Phone and Web UIs for Health Workers
  - + Web UI for System Administrators (Admins)

#### Screenshot: MedLink Home Page

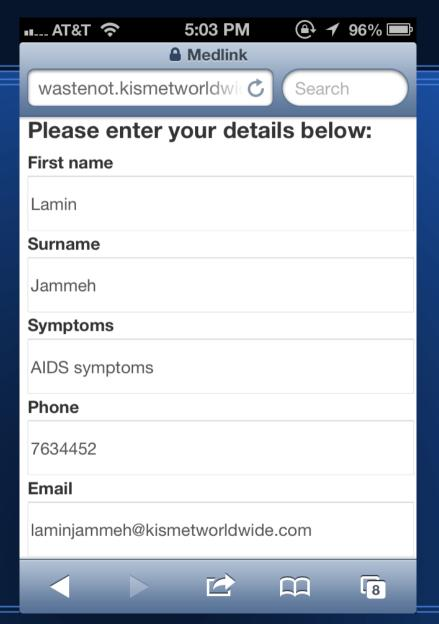


+ Simple to use

+ Works on any screen size

+ Quick selection for Patient, Health Worker, or System Administrator (Admin)

### Screenshot: Patient Request (1 of 2)

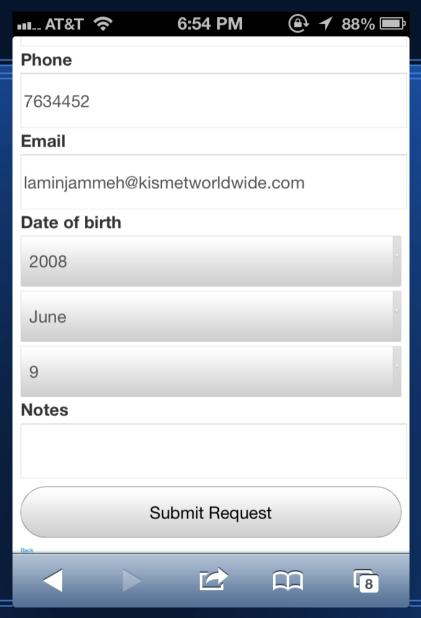


+ Simple to use

+ Works on any screen size

+ Quickly allows those in need to ask for supplies or services

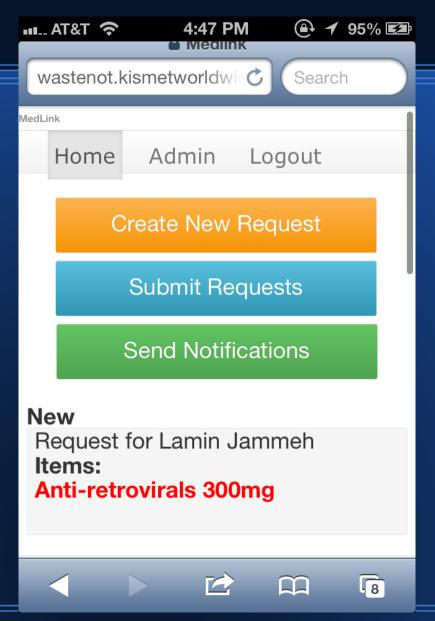
### Screenshot: Patient Request (2 of 2)



+ Page scrolls to accommodate any screen size

+ User can supply phone number (for SMS replies) or email address (for Email replies)

#### Screenshot: Health Worker (1 of 7)

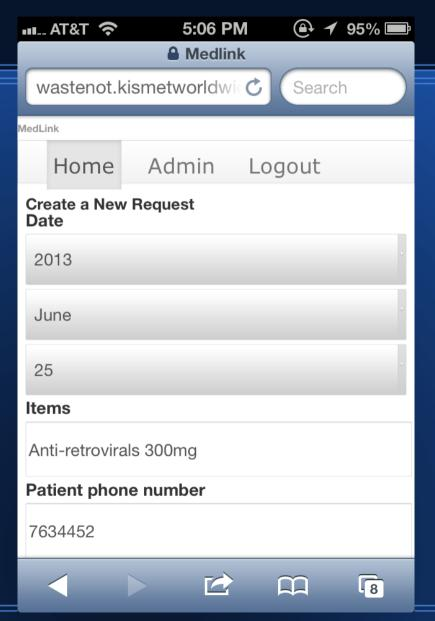


+ Simple to use

+ Works on any screen size

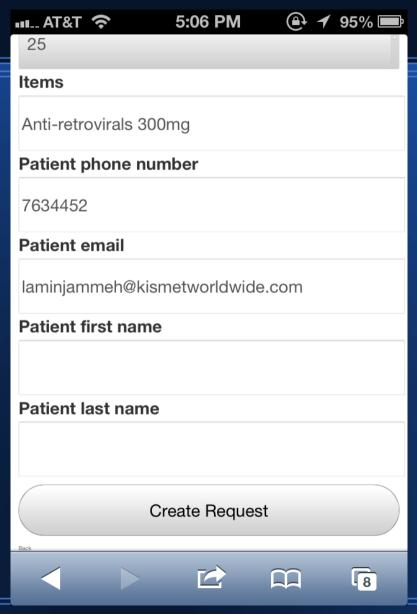
+ Lists new requests for processing

#### Screenshot: Health Worker (2 of 7)



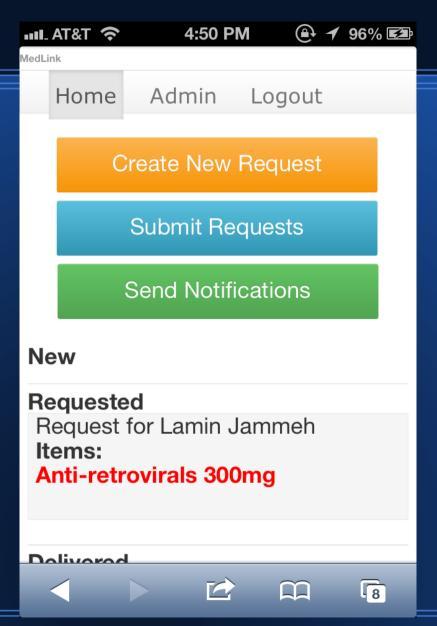
- + Health Worker creates a request from the SMS or Email from the patient
- + Simple to Use & Works on any screen size
- + Links request to existing patient (if exists) or creates a new patient

#### Screenshot: Health Worker (3 of 7)



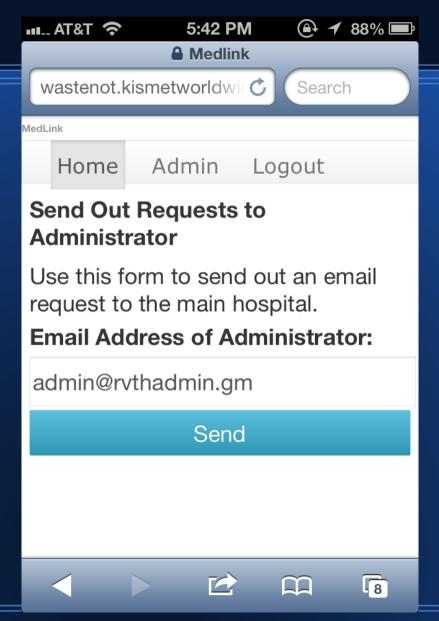
- + Scrollable screen for additional detail
- + Can specific specific items and amounts
- + "Create Request" adds the request to the system

#### Screenshot: Health Worker (4 of 7)



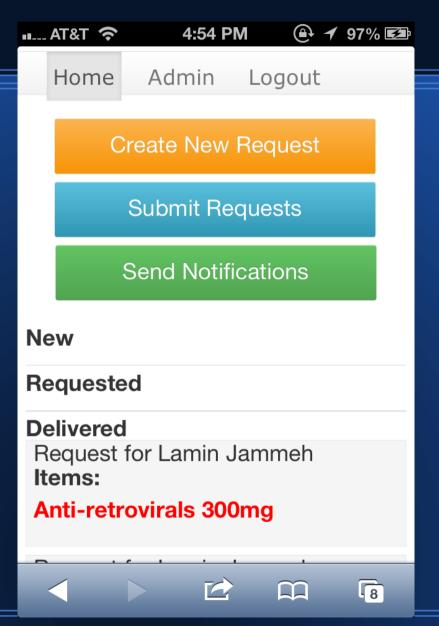
- + Request has moved from "New" to "Requested"
- + "Submit Requests" transfers the request to the Health Center Manager
- + "Send Notifications" sends updates and notifications to Patient

#### Screenshot: Health Worker (5 of 7)



- + Once Request has been entered, can then "Send" request to Health Center Manager for supply check (if the Health Worker cannot perform the check themselves)
- + Integrates Request with existing purchasing and inventory control systems

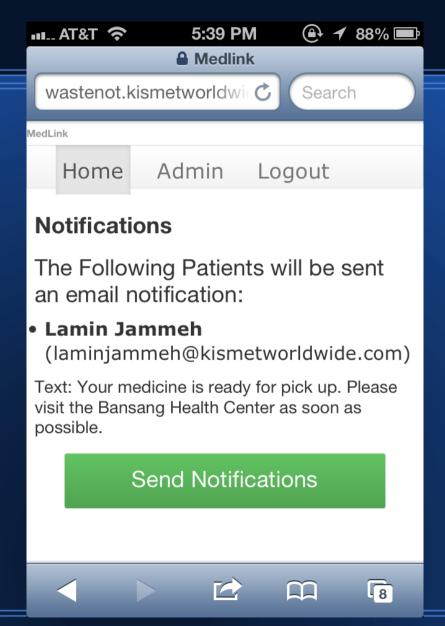
#### Screenshot: Health Worker (6 of 7)



Request is now listed as "Delivered" to the HealthCenter Manager for processing

+ When supplies or services are available, Health Worker will click "Send Notifications" to notify the Patients

#### Screenshot: Health Worker (7 of 7)



+ After inventory has been checked, Health Worker will review the notifications before sending to the Patient

+ "Send Notifications" will send the notification to the Patient

#### Not Shown: Administrator Interface

Simple Web-Based Administrator Interface allows Admin to:

- +Add Health Worker accounts
- +Edit Health Worker accounts
- +Change account passwords
- +Manage the MedLink system

#### Next Steps:

- +Generate reports
- +Integration with Inventory and Purchasing Control Systems

# +MedLink

Linking Patients to the Medical Supplies and Services They Need, When They Need Them